What is a Process?

Answer 1: a process is an abstraction of a program in execution

Answer 2: a process consists of

- an *address space*, which represents the memory that holds the program's code and data
- a *thread* of execution (possibly several threads)
- other resources associated with the running program. For example:
 - open files
 - sockets
 - attributes, such as a name (process identifier)

- ...

A process with one thread is a *sequential* process. A process with more than one thread is a *concurrent* process.

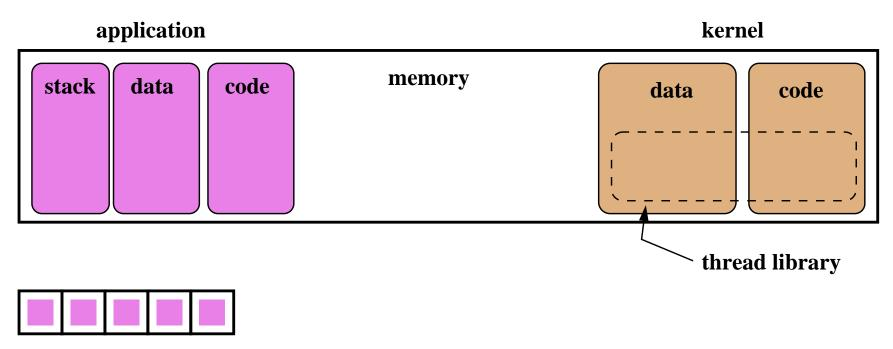
Multiprogramming

- multiprogramming means having multiple processes existing at the same time
- most modern, general purpose operating systems support multiprogramming
- all processes share the available hardware resources, with the sharing coordinated by the operating system:
 - Each process uses some of the available memory to hold its address space.
 The OS decides which memory and how much memory each process gets
 - OS can coordinate shared access to devices (keyboards, disks), since processes use these devices indirectly, by making system calls.
 - Processes *timeshare* the processor(s). Again, timesharing is controlled by the operating system.
- OS ensures that processes are isolated from one another. Interprocess communication should be possible, but only at the explicit request of the processes involved.

The OS Kernel

- The kernel is a program. It has code and data like any other program.
- Usually kernel code runs in a privileged execution mode, while other programs do not

An Application and the Kernel



CPU registers

Kernel Privilege, Kernel Protection

- What does it mean to run in privileged mode?
- Kernel uses privilege to
 - control hardware
 - protect and isolate itself from processes
- privileges vary from platform to platform, but may include:
 - ability to execute special instructions (like halt)
 - ability to manipulate processor state (like execution mode)
 - ability to access memory addresses that can't be accessed otherwise
- kernel ensures that it is *isolated* from processes. No process can execute or change kernel code, or read or write kernel data, except through controlled mechanisms like system calls.

System Calls

- System calls are an interface between processes and the kernel.
- A process uses system calls to request operating system services.
- From point of view of the process, these services are used to manipulate the abstractions that are part of its execution environment. For example, a process might use a system call to
 - open a file
 - send a message over a pipe
 - create another process
 - increase the size of its address space

6

How System Calls Work

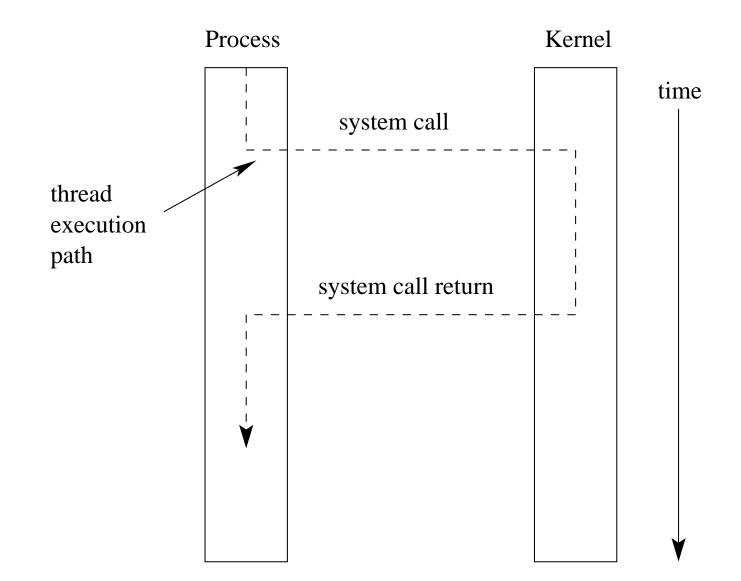
- The hardware provides a mechanism that a running program can use to cause a system call. Often, it is a special instruction, e.g., the MIPS syscall instruction.
- What happens on a system call:
 - the processor is switched to system (privileged) execution mode
 - key parts of the current thread context, such as the program counter, are saved
 - the program counter is set to a fixed (determined by the hardware) memory address, which is within the kernel's address space

7

System Call Execution and Return

- Once a system call occurs, the calling thread will be executing a system call handler, which is part of the kernel, in system mode.
- The kernel's handler determines which service the calling process wanted, and performs that service.
- When the kernel is finished, it returns from the system call. This means:
 - restore the key parts of the thread context that were saved when the system call was made
 - switch the processor back to unprivileged (user) execution mode
- Now the thread is executing the calling process' program again, picking up where it left off when it made the system call.

A system call causes a thread to stop executing application code and to start executing kernel code in privileged mode. The system call return switches the thread back to executing application code in unprivileged mode.



Spring 2011

OS/161 close System Call Description

Library: standard C library (libc)

Synopsis:

```
#include <unistd.h>
int
close(int fd);
```

Description: The file handle fd is closed. ...

Return Values: On success, close returns 0. On error, -1 is returned and errno is set according to the error encountered.

Errors:

EBADF: fd is not a valid file handle

EIO: A hard I/O error occurred

A Tiny OS/161 Application that Uses close: SyscallExample

```
/* Program: SyscallExample */
#include <unistd.h>
#include <errno.h>
```

```
int
main()
{
    int x;
    x = close(999);
    if (x < 0) {
        return errno;
    }
    return x;
}</pre>
```

SyscallExample, Disassembled

```
00400100 <main>:
                    addiu sp, sp, -24
  400100: 27bdffe8
 400104: afbf0010
                    sw ra, 16(sp)
  400108: 0c100077
                    jal 4001dc <close>
                    li a0,999
 40010c: 240403e7
  400110: 04400005
                    bltz v0,400128 <main+0x28>
  400114: 00401821
                    move v1,v0
  400118: 8fbf0010
                    lw ra, 16(sp)
 40011c: 00601021
                    move v0,v1
 400120: 03e00008
                    jr ra
                    addiu sp, sp, 24
 400124: 27bd0018
 400128: 3c031000
                    lui v1,0x1000
                    lw v1,0(v1)
  40012c: 8c630000
  400130: 08100046
                    i 400118 <main+0x18>
  400134: 0000000
                    nop
```

The above can be obtained by disassembling the compiled SyscallExample executable file with cs350-objdump -d

System Call Wrapper Functions from the Standard Library

```
004001d4 <write>:
4001d4: 08100060 j 400180 <__syscall>
4001d8: 24020006 li v0,6
004001dc <close>:
4001dc: 08100060 j 400180 <__syscall>
4001e0: 24020007 li v0,7
004001e4 <reboot>:
4001e4: 08100060 j 400180 <__syscall>
4001e8: 2402008 li v0,8
```

The above is disassembled code from the standard C library (libc), which is linked with SyscallExample. See lib/libc/syscalls.S for more information about how the standard C library is implemented.

OS/161 MIPS System Call Conventions

- When the syscall instruction occurs:
 - An integer system call code should be located in register R2 (v0)
 - Any system call arguments should be located in registers R4 (a0), R5 (a1), R6 (a2), and R7 (a3), much like procedure call arguments.
- When the system call returns
 - register R7 (a3) will contain a 0 if the system call succeeded, or a 1 if the system call failed
 - register R2 (v0) will contain the system call return value if the system call succeeded, or an error number (errno) if the system call failed.

OS/161 System Call Code Definitions

• • •		
#define	SYS_read	5
#define	SYS_write	6
#define	SYS_close	7
#define	SYS_reboot	8
#define	SYS_sync	9
#define	SYS_sbrk	10

This comes from kern/include/kern/callno.h. The files in kern/include/kern define things (like system call codes) that must be known by both the kernel and applications.

The OS/161 System Call and Return Processing

```
00400180 <___syscall>:
  400180: 000000c
                    syscall
  400184: 10e00005
                    beqz a3,40019c <___syscall+0x1c>
  400188: 0000000
                    nop
  40018c: 3c011000
                    lui at,0x1000
                    sw v0,0(at)
  400190: ac220000
  400194: 2403fff
                    li v1,-1
  400198: 2402fff
                    li v0,-1
  40019c: 03e00008
                    ir ra
  4001a0: 00000000
                    nop
```

The system call and return processing, from the standard C library. Like the rest of the library, this is unprivileged, user-level code.

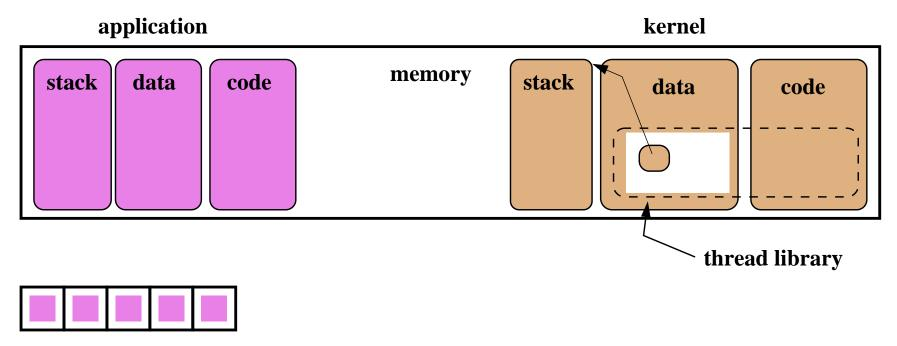
OS/161 MIPS Exception Handler

```
exception:
 move k1, sp /* Save previous stack pointer in k1 */
 mfc0 k0, c0_status /* Get status register */
  andi k0, k0, CST KUp /* Check the we-were-in-user-mode bit */
 beq k0, $0, 1f /* If clear, from kernel, already have stack
                   /* delay slot */
 nop
 /* Coming from user mode - load kernel stack into sp */
 la k0, curkstack /* get address of "curkstack" */
 lw sp, 0(k0) /* get its value */
                      /* delay slot for the load */
 nop
1:
 mfc0 k0, c0_cause /* Now, load the exception cause. */
  j common exception /* Skip to common code */
                      /* delay slot */
 nop
```

When the syscall instruction occurs, the MIPS transfers control to address 0x80000080. This kernel exception handler lives there. See kern/arch/mips/mips/exception.S

17

OS/161 User and Kernel Thread Stacks



CPU registers

Each OS/161 thread has two stacks, one that is used while the thread is executing unprivileged application code, and another that is used while the thread is executing privileged kernel code.

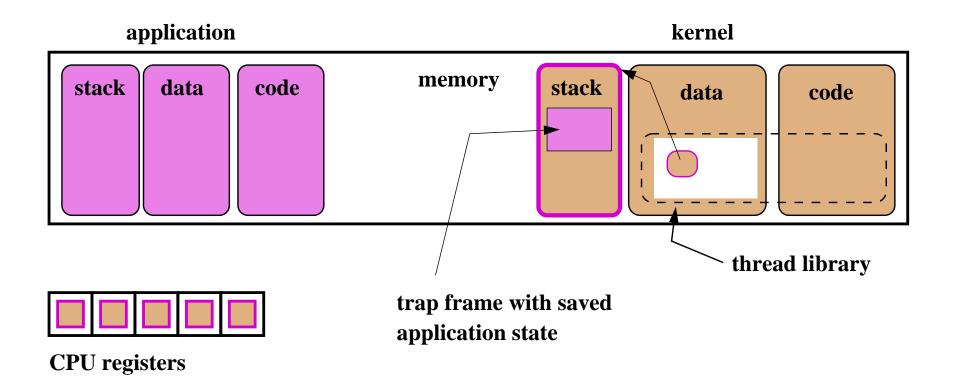
OS/161 MIPS Exception Handler (cont'd)

The common_exception code does the following:

- 1. allocates a *trap frame* on the thread's kernel stack and saves the user-level application's complete processor state (all registers except k0 and k1) into the trap frame.
- 2. calls the mips_trap function to continue processing the exception.
- 3. when mips_trap returns, restores the application processor state from the trap frame to the registers
- 4. issues MIPS jr and rfe (restore from exception) instructions to return control to the application code. The jr instruction takes control back to location specified by the application program counter when the syscall occurred, and the rfe (which happens in the delay slot of the jr) restores the processor to unprivileged mode

19

OS/161 Trap Frame



While the kernel handles the system call, the application's CPU state is saved in a trap frame on the thread's kernel stack, and the CPU registers are available to hold kernel execution state.

mips_trap: Handling System Calls, Exceptions, and Interrupts

- On the MIPS, the same exception handler is invoked to handle system calls, exceptions and interrupts
- The hardware sets a code to indicate the reason (system call, exception, or interrupt) that the exception handler has been invoked
- OS/161 has a handler function corresponding to each of these reasons. The mips_trap function tests the reason code and calls the appropriate function: the system call handler (mips_syscall) in the case of a system call.
- mips_trap can be found in kern/arch/mips/mips/trap.c.

Interrupts and exceptions will be presented shortly

OS/161 MIPS System Call Handler

```
mips_syscall(struct trapframe *tf) {
  assert(curspl==0);
  callno = tf->tf_v0; retval = 0;
  switch (callno) {
    case SYS reboot:
      err = sys_reboot(tf->tf_a0); /* in kern/main/main.c */
      break;
    /* Add stuff here */
    default:
      kprintf("Unknown syscall %d\n", callno);
      err = ENOSYS;
      break;
```

mips_syscall checks the system call code and invokes a handler for the indicated system call. See kern/arch/mips/mips/syscall.c

OS/161 MIPS System Call Return Handling

```
if (err) {
  tf->tf_v0 = err;
  tf->tf_a3 = 1;  /* signal an error */
} else {
  /* Success. */
  tf->tf_v0 = retval;
  tf->tf_a3 = 0;  /* signal no error */
}
  /* Advance the PC, to avoid the syscall again. */
tf->tf_epc += 4;
```

```
/* Make sure the syscall code didn't forget to lower spl *
assert(curspl==0);
```

mips_syscall must ensure that the kernel adheres to the system call return convention.

}

Exceptions

- Exceptions are another way that control is transferred from a process to the kernel.
- Exceptions are conditions that occur during the execution of an instruction by a process. For example, arithmetic overflows, illegal instructions, or page faults (to be discussed later).
- exceptions are detected by the hardware
- when an exception is detected, the hardware transfers control to a specific address
- normally, a kernel exception handler is located at that address

Exception handling is similar to, but not identical to, system call handling. (What is different?)

MIPS Exceptions

EX_IRQ	0	/*]	Interrupt */
EX_MOD	1	/*]	<pre>FLB Modify (write to read-only page) */</pre>
EX_TLBL	2	/*]	TLB miss on load */
EX_TLBS	3	/*]	TLB miss on store */
EX_ADEL	4	/* Z	Address error on load */
EX_ADES	5	/* Z	Address error on store */
EX_IBE	6	/* E	Bus error on instruction fetch */
EX_DBE	7	/* E	Bus error on data load *or* store */
EX_SYS	8	/* 5	Syscall */
EX_BP	9	/* E	Breakpoint */
EX_RI	10	/* F	Reserved (illegal) instruction */
EX_CPU	11	/* (Coprocessor unusable */
EX_OVF	12	/* Z	Arithmetic overflow */

In OS/161, mips_trap uses these codes to decide whether it has been invoked because of an interrupt, a system call, or an exception.

Interrupts (Revisited)

- Interrupts are a third mechanism by which control may be transferred to the kernel
- Interrupts are similar to exceptions. However, they are caused by hardware devices, not by the execution of a program. For example:
 - a network interface may generate an interrupt when a network packet arrives
 - a disk controller may generate an interrupt to indicate that it has finished writing data to the disk
 - a timer may generate an interrupt to indicate that time has passed
- Interrupt handling is similar to exception handling current execution context is saved, and control is transferred to a kernel interrupt handler at a fixed address.

Interrupts, Exceptions, and System Calls: Summary

- interrupts, exceptions and system calls are three mechanisms by which control is transferred from an application program to the kernel
- when these events occur, the hardware switches the CPU into privileged mode and transfers control to a predefined location, at which a kernel *handler* should be located
- the handler saves the application thread context so that the kernel code can be executed on the CPU, and restores the application thread context just before control is returned to the application

Implementation of Processes

- The kernel maintains information about all of the processes in the system in a data structure often called the process table.
- Per-process information may include:
 - process identifier and owner
 - current process state and other scheduling information
 - lists of resources allocated to the process, such as open files
 - accounting information

In OS/161, some process information (e.g., an address space pointer) is kept in the thread structure. This works only because each OS/161 process has a single thread.

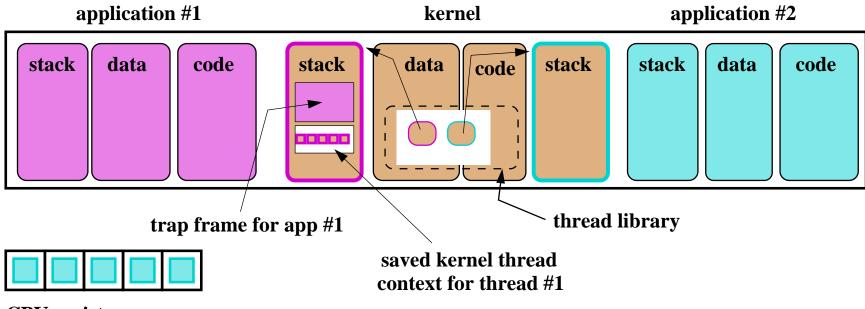
Implementing Timesharing

- whenever a system call, exception, or interrupt occurs, control is transferred from the running program to the kernel
- at these points, the kernel has the ability to cause a context switch from the running process' thread to another process' thread
- notice that these context switches always occur while a process' thread is executing kernel code

By switching from one process's thread to another process's thread, the kernel timeshares the processor among multiple processes.

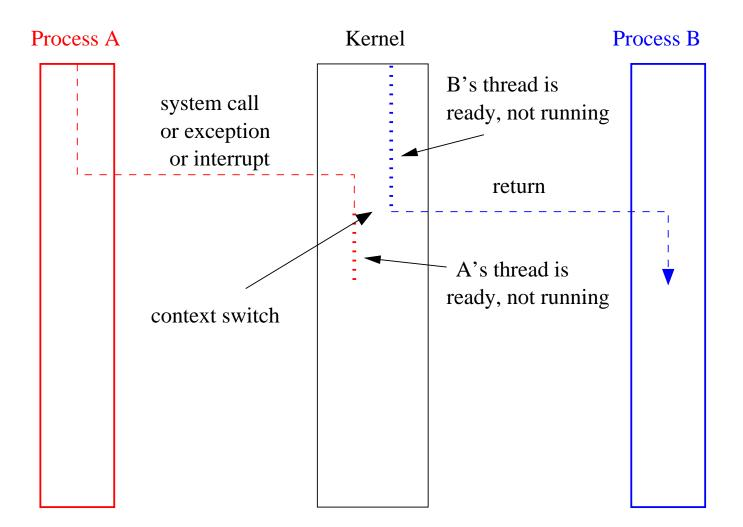
Spring 2011

Two Processes in OS/161



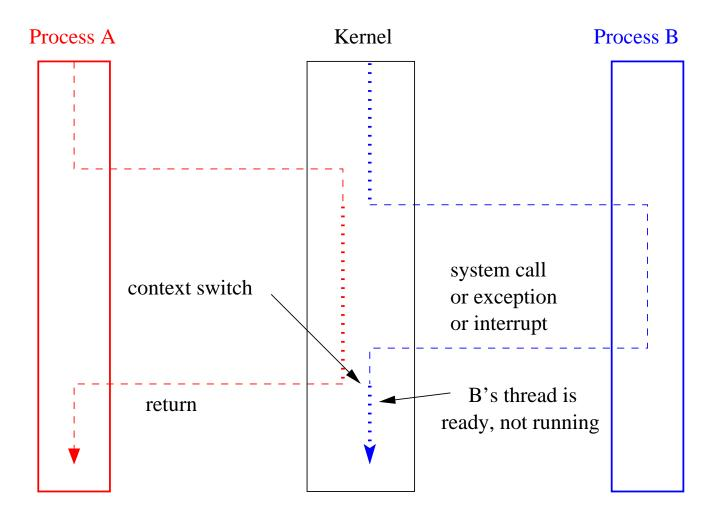
CPU registers

Timesharing Example (Part 1)



Kernel switches execution context to Process B.

Timesharing Example (Part 2)

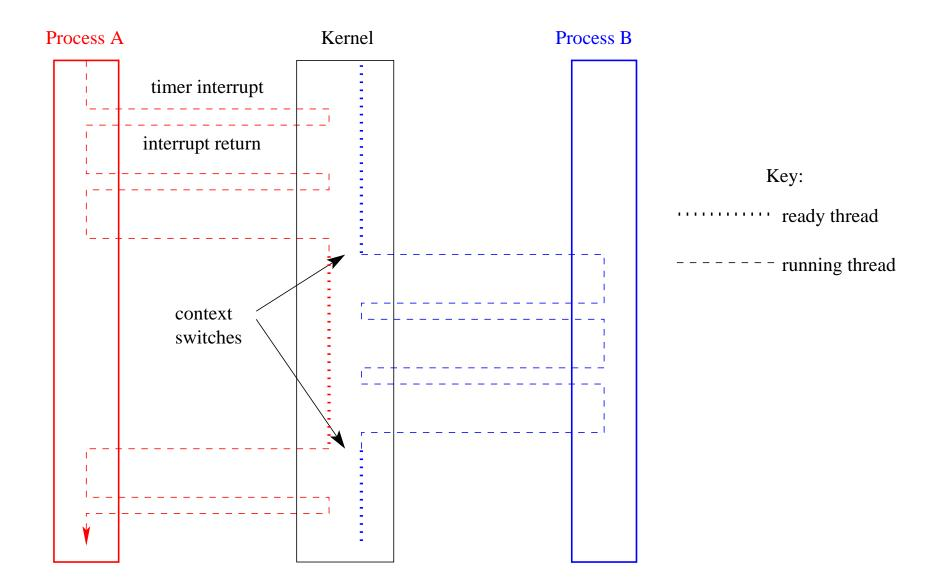


Kernel switches execution context back to process A.

Implementing Preemption

- the kernel uses interrupts from the system timer to measure the passage of time and to determine whether the running process's quantum has expired.
- a timer interrupt (like any other interrupt) transfers control from the running program to the kernel.
- this gives the kernel the opportunity to preempt the running thread and dispatch a new one.

Preemptive Multiprogramming Example



System Calls for Process Management

	Linux	OS/161	
Creation	fork,execv	fork,execv	
Destruction	_exit,kill	_exit	
Synchronization	wait,waitpid,pause,	waitpid	
Attribute Mgmt	getpid,getuid,nice,getrusage,	getpid	

The Process Model

- Although the general operations supported by the process interface are straightforward, there are some less obvious aspects of process behaviour that must be defined by an operating system.
 - **Process Initialization:** When a new process is created, how is it initialized? What is in the address space? What is the initial thread context? Does it have any other resources?
 - **Multithreading:** Are concurrent processes supported, or is each process limited to a single thread?
 - **Inter-Process Relationships:** Are there relationships among processes, e.g, parent/child? If so, what do these relationships mean?